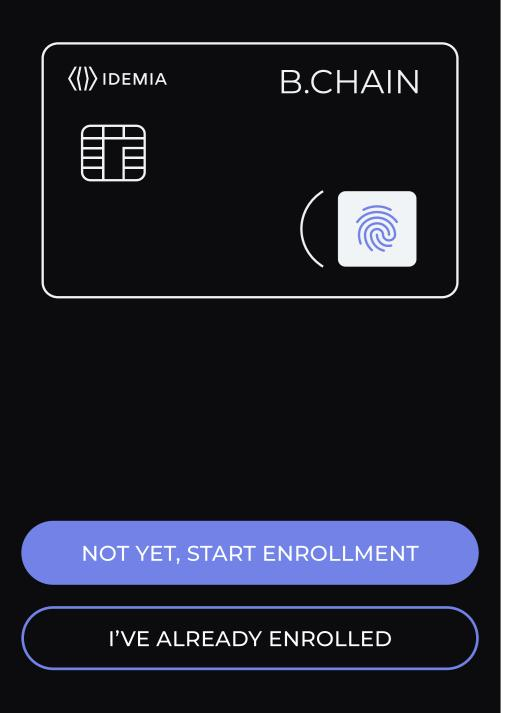
# **B**.CHAIN

## Have you already enrolled your thumbprint on this card?



# $\langle \mathbf{B}.CHAIN \rangle$

## Follow these instructions to enroll your thumbprint

Make sure that your **thumb is clean**, dry and free of cuts.

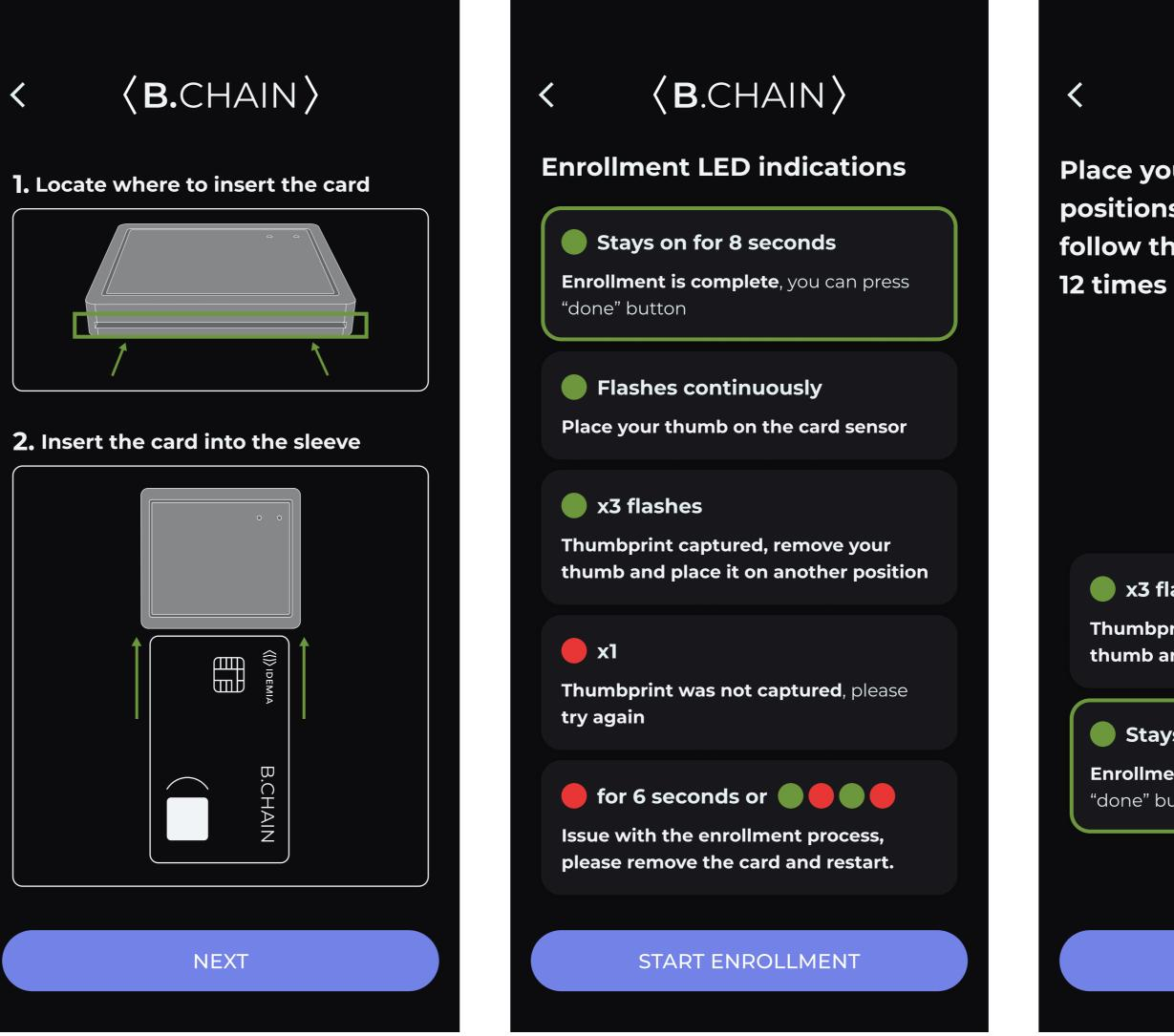
Follow the instructions to insert your card in the enrollment sleeve

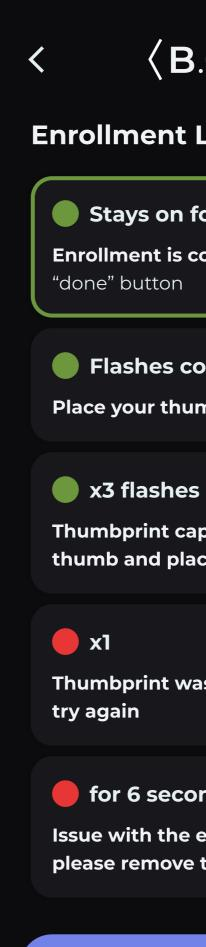
For each capture, place your thumb on the biometric sensor and try to **cover it as much as** possible.

Follow the signals from the LEDs to understand what you have to do

Repeat captures until the green LED stays on for 8 seconds

NEXT





# $\langle \mathbf{B}.CHAIN \rangle$

Place your thumb with different positions on the card sensor and follow the instructions, at least



x3 flashes

Thumbprint captured, remove your thumb and place it on another direction

Stays on for 8 seconds

Enrollment is complete, you can press "done" button

ALL LED SIGNALS

DONE

# **(B**.CHAIN)

#### **Enrollment LED indications**

Stays on for 8 seconds Enrollment is complete, you can press

#### Flashes continuously

Place your thumb on the card sensor

Thumbprint captured, remove your thumb and place it on another direction

Thumbprint was not captured, please

for 6 seconds or

Issue with the enrollment process, please remove the card and restart.

# **(B.CHAIN)**

Place your thumb with different positions on the card sensor and follow the instructions, at least

### Was the green LED on for 8 seconds?

If yes your thumbprint is saved on the card, you can remove the card and press "Continue"

If not your enrollment is not over yet, press "back" and finish it

#### CONTINUE

### BACK